3-1

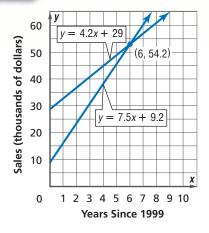
Solving Systems of Equations by Graphing

GET READY for the Lesson

Since 1999, the growth of in-store sales for Custom Creations can be modeled by y = 4.2x + 29. The growth of their online sales can be modeled by y = 7.5x + 9.2. In these equations, *x* represents the number of years since 1999, and *y* represents the amount of sales in thousands of dollars.

The equations y = 4.2x + 29and y = 7.5x + 9.2 are called a system of equations.

a system of equations.



Solve Systems Using Tables and Graphs A **system of equations** is two or more equations with the same variables. To solve a system of equations, find the ordered pair that satisfies all of the equations.

EXAMPLE Solve the System of Equations by Completing a Table

Solve the system of equations by completing a table.

-2x + 2y = 4

-4x + y = -1

Write each equation in slope-intercept form.

 $-2x + 2y = 4 \quad \rightarrow \quad y = x + 2$ $-4x + y = -1 \quad \rightarrow \quad y = 4x - 1$

Use a table to find the solution that satisfies both equations.

X	$y_1 = x + 2$	<i>y</i> ₁	$y_2 = 4x - 1$	<i>Y</i> ₂	(x, y_1)	(x, y_2)
-1	$y_1 = (-1) + 2$	1	$y_2 = 4(-1) - 1$	-5	(-1, 1)	(-1, -5)
0	$y_1 = 0 + 2$	2	$y_2 = 4(0) - 1$	-1	(0, 2)	(0, -1)
1	$y_1 = (1) + 2$	3	$y_2 = 4(1) - 1$	3	(1, 3)	(1, 3)

The solution of the system is (1, 3).

HECK Your Progress

2x + y = -6

1A. -3x + y = 4

The solution of the system of equations is the ordered pair that satisfies both equations.

> 4 5

Main Ideas

- Solve systems of linear equations by graphing.
- Determine whether a system of linear equations is consistent and independent, consistent and dependent, or inconsistent.

New Vocabulary

system of equations consistent inconsistent independent dependent Another way to solve a system of equations is to graph the equations on the same coordinate plane. The point of intersection represents the solution.

EXAMPLE Solve by Graphing

Solve the system of equations by graphing. 2x + y = 5

$$x - y = 1$$

Write each equation in slope-intercept form.

 $2x + y = 5 \rightarrow y = -2x + 5$ $x - y = 1 \longrightarrow y = x - 1$

The graphs appear to intersect at (2, 1).

CHECK Substitute the coordinates into each equation.

2x + y = 5	x - y = 1	Original equations
2 (2) + 1 ² = 5	2 − 1 [?] = 1	Replace <i>x</i> with 2 and <i>y</i> with 1.
5 = 5 	1 = 1 🗸	Simplify.

The solution of the system is (2, 1).

HECK Your Progress **2A.** $4x + \frac{1}{3}y = 8$ **2B.** 5x + 4y = 73x + y = 6-x - 4y = -3**Personal Tutor at algebra2.com**

Systems of equations are used in businesses to determine the *break-even point.* The break-even point is the point at which the income equals the cost.

Real-World EXAMPLE Break-Even Point Analysis

MUSIC The initial cost for Travis and his band to record their first CD was \$1500. Each CD will cost \$4 to produce. If they sell their CDs for \$10 each, how many must they sell before they make a profit?

x

Let x = the number of CDs and let y = the number of dollars.

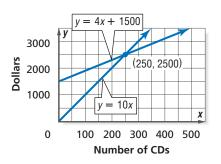
Costs of CD	s is	cost per CD	plus	start-up cost.
-------------	------	-------------	------	----------------

4x1500 Y

Income for CDs price per CD times number sold. is 10

Y =

The graphs intersect at (250, 2500). This is the break-even point. If the band sells fewer than 250 CDs, they will lose money. If the band sells more than 250 CDs, they will make a profit.



2x + v =

ο

(2, 1)

v =

X

Study Tip

Checking **Solutions**

When using a graph to find a solution, always check the ordered pair in both original equations.



Real-World Link

Compact discs (CDs) store music digitally. The recorded sound is converted to a series of 1s and 0s. This coded pattern can then be read by an infrared laser in a CD player.

Study Tip

Graphs of Linear Systems

Graphs of systems of linear equations may be intersecting lines, parallel lines, or the same line.



3A. RUNNING Curtis will run 4 miles the first week of training and increase the mileage by one mile each week. With another schedule, Curtis will run 1 mile the first week and increase his total mileage by 2 miles each week. During what week do the two schedules break even? How many miles will Curtis run during this week?

Classify Systems of Equations A system of equations is **consistent** if it has at least one solution and **inconsistent** if it has no solutions. A consistent system is **independent** if it has exactly one solution or **dependent** if it has an infinite number of solutions.

EXAMPLE Intersecting Lines

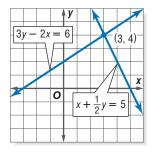
Graph the system of equations and describe it as consistent and independent, consistent and dependent, or inconsistent.

$$x + \frac{1}{2}y = 5$$

$$3y - 2x = 6$$

Write each equation in slope-intercept form.

$$x + \frac{1}{2}y = 5 \quad \rightarrow \quad y = -2x + 10$$
$$3y - 2x = 6 \quad \rightarrow \quad y = \frac{2}{3}x + 2$$



The graphs intersect at (3, 4). Since there is one solution, this system is *consistent and independent*.

4A. 2x - y = 5x + 3y = 6**4B.** 2x - y = 5y + 3y = 6

4B.
$$2x - y = 5$$

 $y + \frac{1}{2x} = 5$

The graph of a system of linear equations that is consistent and dependent is one line.

EXAMPLE Same Line

Graph the system of equations and describe it as *consistent* and *independent*, *consistent* and *dependent*, or *inconsistent*.

$$9x - 6y = 24$$
$$6x - 4y = 16$$

Write each equation in slope-intercept form.

$$9x - 6y = 24 \quad \rightarrow \quad y = \frac{3}{2}x - 4$$
$$6x - 4y = 16 \quad \rightarrow \quad y = \frac{3}{2}x - 4$$

Since the equations are equivalent, their graphs are the same line. Any ordered pair representing a point on that line will satisfy both equations.

So, there are infinitely many solutions to this system. It is *consistent and dependent*.



$$9x - 6y = 24$$

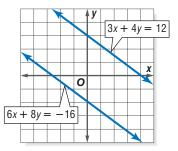
EXAMPLE Parallel Lines

Graph the system of equations and describe it as *consistent and independent, consistent and dependent,* or *inconsistent*.



Parallel Lines

Notice from their equations that the lines have the same slope and different *y*-intercepts. 3x + 4y = 12 6x + 8y = -16 $3x + 4y = 12 \quad \rightarrow \quad y = -\frac{3}{4}x + 3$ $6x + 8y = -16 \quad \rightarrow \quad y = -\frac{3}{4}x - 2$

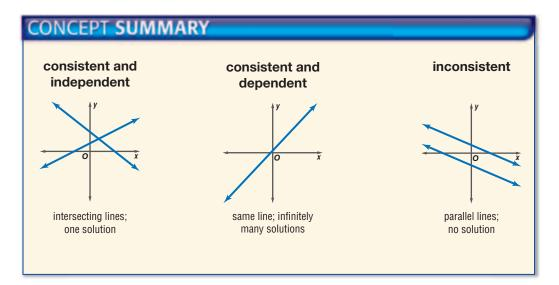


The lines do not intersect. Their graphs are parallel lines. So, there are no solutions that satisfy both equations. This system is *inconsistent*.

6A.
$$y - \frac{4}{3}x = -2$$

 $y + \frac{3}{4}x = -2$
 $y - \frac{4}{3}x = 3$
6B. $y - \frac{4}{3}x = -2$
 $y - \frac{4}{3}x = 3$

The relationship between the graph of a system of equations and the number of its solutions is summarized below.



K Your Understanding

Example 1 (p. 116)	Solve each system of equation 1. $y = 2x + 9$ y = -x + 3	2. $3x + 2y = 10$ 2x + 3y = 10
Example 2 (p. 117)	Solve each system of equati 3. $4x - 2y = 22$ 6x + 9y = -3	4. $y = 2x - 4$ y = -3x + 1
Example 3 (pp. 117–118)	 DIGITAL PHOTOS For Exercise 5. Write equations that represent the cost of printing digital photos at each lab. 6. Under what conditions is the cost to print digital photos the same for either store? 7. When is it best to use EZ Online Digital Photos and when is it best to use the local pharmatical photos and pharmatical pharmatical pharmatical photos and pharmatical	es 5–7, use the information in the graphic.
Examples 4–6 (pp. 118–119)	Graph each system of equat <i>independent, consistent and</i> 8. $y = 6 - x$ y = x + 4	tions and describe it as consistent and dependent, or inconsistent. 9. $x + 2y = 2$ 2x + 4y = 8 10. $x - 2y = 8$ $\frac{1}{2}x - y = 4$
xercises		

HOMEWORK HELP			
For Exercises	See Examples		
11, 12	1		
13–18	2		
19–26	4–6		
27–32	3		

Solve each sys	tem of linear e	quations by	completing a table.

11. $y = 3x - 8$	12. $x + 2y = 6$
y = x - 8	2x + y = 9

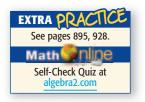
Solve each system of linear equations by graphing.

13. $2x + 3y = 12$	14. $3x - 7y = -6$	15. $5x - 11 = 4y$
2x - y = 4	x + 2y = 11	7x - 1 = 8y
16. $2x + 3y = 7$	17. $8x - 3y = -3$	18. $\frac{1}{4}x + 2y = 5$
2x - 3y = 7	4x - 2y = -4	2x - y = 6

Graph each system of equations and describe it as *consistent and independent, consistent and dependent,* or *inconsistent*.

20. $y = x + 3$	21. $x + y = 4$
y = 2x + 6	-4x + y = 9
23. $y - x = 5$	24. $4x - 2y = 6$
2y - 2x = 8	6x - 3y = 9
	y = 2x + 6 23. $y - x = 5$

25. GEOMETRY The sides of an angle are parts of two lines whose equations are 2y + 3x = -7 and 3y - 2x = 9. The angle's vertex is the point where the two sides meet. Find the coordinates of the vertex of the angle.





Real-World Link

In the United States there is approximately one birth every 8 seconds and one death every 14 seconds.

Source: U.S. Census Bureau



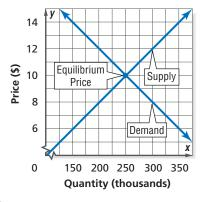
H.O.T. Problems....

26. GEOMETRY The graphs of y - 2x = 1, 4x + y = 7, and 2y - x = -4 contain the sides of a triangle. Find the coordinates of the vertices of the triangle.

ECONOMICS For Exercises 27–29, use the graph that shows the supply and demand curves for a new multivitamin.

In economics, the point at which the supply equals the demand is the *equilibrium price*. If the supply of a product is greater than the demand, there is a surplus and prices fall. If the supply is less than the demand, there is a shortage and prices rise.

27. If the price for vitamins is \$8.00 a bottle, what is the supply of the product and what is the demand? Will prices tend to rise or fall?



- **28.** If the price for vitamins is \$12.00 a bottle, what is the supply of the product and what is the demand? Will prices tend to rise or fall?
- **29.** At what quantity will the prices stabilize? What is the equilibrium price for this product?

ANALYZE TABLES For Exercises 30–32, use the table showing state populations.

- **30.** Write equations that represent populations of Florida and New York *x* years after 2003. Assume that both states continue to gain the same number of residents every year. Let *y* equal the population.
- Population Average Annual Rank State 2003 Gain (2000-2003) California 1 25,484,000 567,000 2 Texas 22,118,000 447,000 3 New York 19,190,000 70,000 Florida 4 17,019,000 304,000 5 Illinois 12,653,000 80,000

Source: U.S. Census Bureau

- **31.** Graph both equations for the years 2003 to 2020. Estimate when the populations of both states will be equal.
- **32.** Do you think New York will overtake Texas as the second most populous state by 2010? by 2020? Explain your reasoning.

Solve each system of equations by graphing.

33. $\frac{2}{3}x + y = -3$	34. $\frac{1}{2}x - y = 0$	35. $\frac{4}{3}x + \frac{1}{5}y = 3$
$y - \frac{1}{3}x = 6$	$\frac{1}{4}x + \frac{1}{2}y = -2$	$\frac{2}{3}x - \frac{3}{5}y = 5$

Graph each system of equations and describe it as *consistent and independent, consistent and dependent, or inconsistent.*

36.
$$1.6y = 0.4x + 1$$
37. $3y - x = -2$ **38.** $2y - 4x = 3$ $0.4y = 0.1x + 0.25$ $y - \frac{1}{3}x = 2$ $\frac{4}{3}x - y = -2$

To use a TI-83/84 Plus to solve a system of equations, graph the equations. Then, select INTERSECT, which is option 5 under the CALC menu, to find the coordinates of the point of intersection to the nearest hundredth.

39.
$$y = 0.125x - 3.005$$
40. $3.6x - 2y = 4$ **41.** $y = 0.18x + 2.7$ $y = -2.58$ $-2.7x + y = 3$ $y = -0.42x + 5.1$

- **42. OPEN ENDED** Give an example of a system of equations that is consistent and independent.
- **43. REASONING** Explain why a system of linear equations cannot have exactly two solutions.

Lesson 3-1 Solving Systems of Equations by Graphing 121

- 44. CHALLENGE State the conditions for which the system below is:
 (a) consistent and dependent, (b) consistent and independent, and
 (c) inconsistent if none of the variables are equal to 0.
 ax + by = c
 - dx + ey = cdx + ey = f
- **45.** *Writing in Math* Use the information about sales on page 116 to explain how a system of equations can be used to predict sales. Include an explanation of the meaning of the solution of the system of equations in the application at the beginning of the lesson. How reasonable would it be to use this system of equations to predict the company's online and in-store profits in 100 years? Explain your reasoning.

STANDARDIZED TEST PRACTICE

- **46.** ACT/SAT Which of the following best describes the graph of the equations? 4y = 3x + 8-6x = -8y + 24
 - **A** The lines are parallel.
 - **B** The lines have the same *x*-intercept.
 - C The lines are perpendicular.
 - **D** The lines have the same *y*-intercept.

- **47. REVIEW** Which set of dimensions corresponds to a triangle similar to the one shown below?
 - **F** 7 units, 11 units, 12 units
 - G 10 units, 23 units, 24 units
 - H 20 units, 48 units, 52 units

13x

J 1 unit, 2 units, 3 units

48. CHORES Simon is putting up fence around his yard at a rate no faster than 15 feet per hour. Draw a graph that represents the length of fence that Simon has built. (Lesson 2-7)

Spiral Review

Identify each function as S for step, C for constant, A for absolute value, or P for piecewise. (Lesson 2-6)

